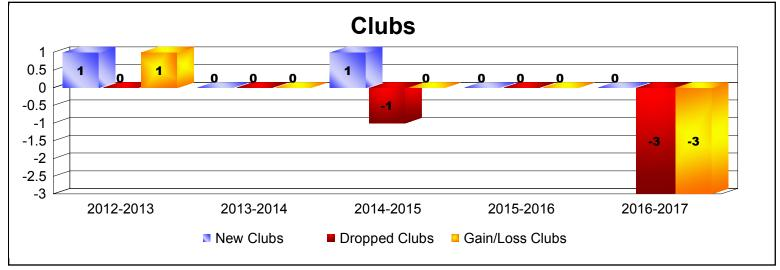
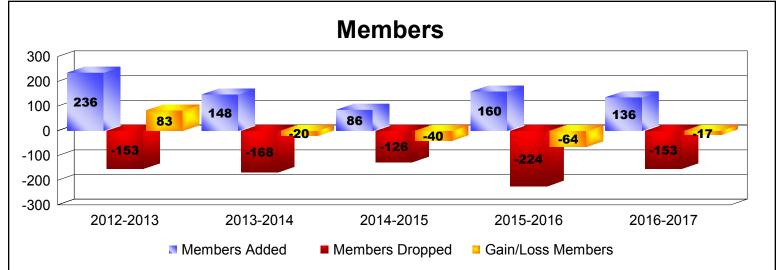
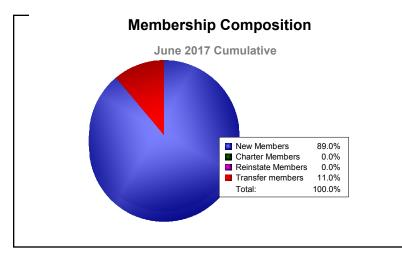
District 114 O

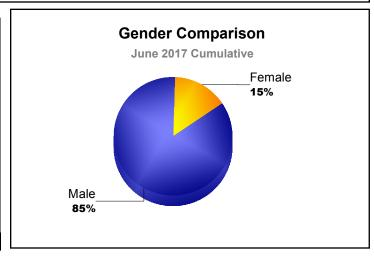
As of June 2017 Cumulative

Year	New Clubs	Dropped Clubs	Gain/ Loss Clubs	New Members	Charter Members	Reinstate Members	Transfer Members	Total Member Added	Total Members Dropped	Gain/ Loss Members
2012-2013	1	0	1	182	27	3	24	236	-153	83
2013-2014	0	0	0	134	1	1	12	148	-168	-20
2014-2015	1	-1	0	59	23	0	4	86	-126	-40
2015-2016	0	0	0	131	4	4	21	160	-224	-64
2016-2017	0	-3	-3	121	0	0	15	136	-153	-17
Average	0	-1	0	125	11	2	15	153	-165	-12









MBR0065 Page 1 of 1 7/21/2017 12:49:48PM